

Improve Your Community Rating System (CRS) Status to Keep Flood Insurance Rates Affordable



December 18, 2015

Lisa Foster, CFM, Project Manager Tom Friedrich, PE, BCEE, Vice President



Firm Overview & Capabilities



GAINESVILLE

Water Resources

Floodplain Protection
Watershed Management
Geospatial
Water Supply
Water Quality

Civil/Environmental

Solid Waste
Civil Design
Stormwater Design/Modeling
Environmental/Permitting

Utilities

Water
Wastewater
Reclaimed Water
Electrical/ I&C

Facilities

Architectural
Structural
Mechanical/ Electrical
Demolition/Deconstruction

Other Services

Construction Administration Funding/Legislative Support

Serving Florida's Cities



- Served Over 30 Florida Cities Past 40 Years
- Sun Coast Communities
 - City of Tampa
 - City of Clearwater
 - City of Zephyrhills
 - City of Largo
 - City of Madeira Beach
 - City of Oldsmar
 - City of Tarpon Springs
 - City of Plant City





2016 Federal Legislative Priority



2016 STATE LEGISLATIVE PRIORITIES

VACATION RENTALS

The Suncoast League of Cities supports legislation that repeals the state preemption of the regulation of vacation rental properties in order to allow local governments to regulate such properties to

protect the health and welfare of residents, visitor

PUBLIC RECORDS

The Suncoast League of Cities supports public r discourage or eliminate schemes designed to gene public records laws as well as limit harassing or un records requests.

RELOCATION OF UTILITIES

The Suncoast League of Cities opposes legislatic local government and their taxpayers bear the cutility equipment when the equipment is locate utility easement or right-of-way and needs to public purposes.



2016 FEDERAL LEGISLATIVE PRIORITY

FLOOD INSURANCE

The Suncoast League of Cities supports efforts by Congress and FEMA to keep flood insurance rates affordable while balancing the fiscal solvency of the National Flood Insurance Program.

SUNCOAST LEAGUE OF CITIES



advocacy | regionalism | empowerment

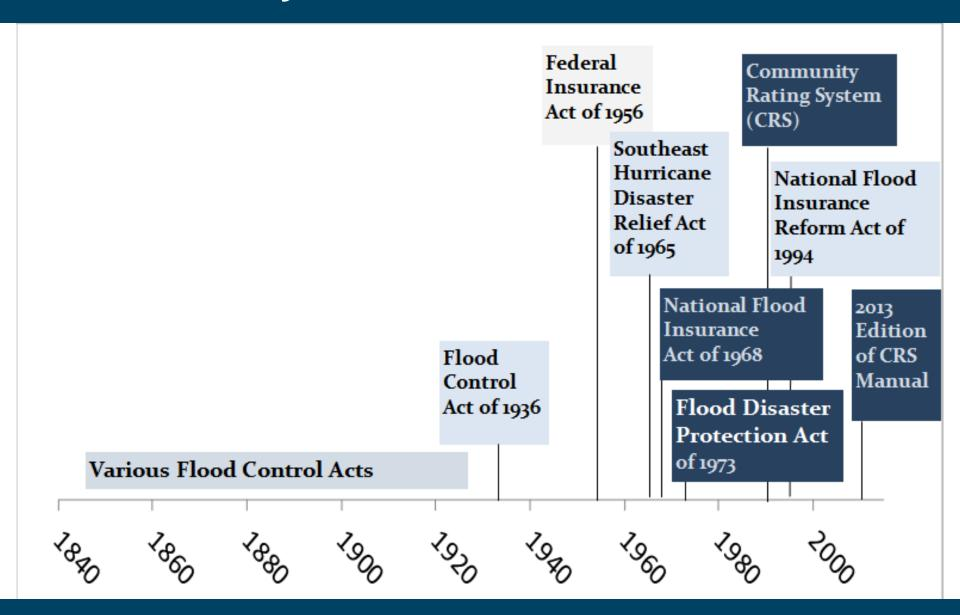


Improve Your Community Rating System (CRS)
Status to Keep Flood Insurance Rates Affordable



A Little History...





Community Rating System Overview



Federal Emergency Management Agency (FEMA)

National Flood Insurance Program (NFIP)

Community Rating System (CRS)

Florida Division of Emergency Management (FDEM)

Insurance Services Office (ISO)

Community Rating System Goals





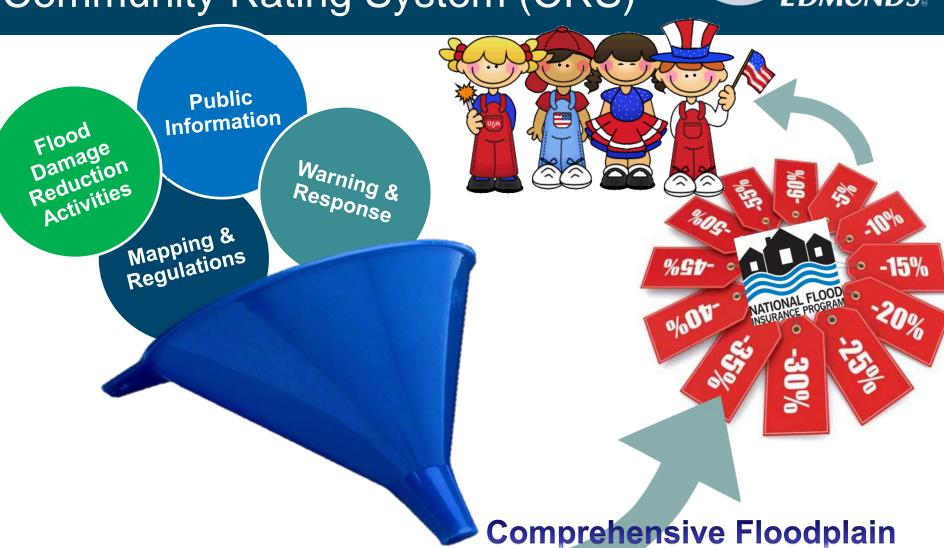
Reduce flood damage to insurable property

 Strengthen and support the insurance aspects of the NFIP

Encourage a comprehensive approach to floodplain management

Community Rating System (CRS)





omprehensive Floodplain

Management Program

CRS Classes, Credit Points, & Premium Discounts



How much discount property owners in your community can get

	Discount			
Rate Class	SFHA*	Non-SFHA**	Credit Points Required	
1	45%	10%	4,500 +	
2	40%	10%	4,000 - 4,499	
3	35%	10%	3,500 - 3,999	
4	30%	10%	3,000 - 3,499	
5	25%	10%	2,500 - 2,999	
6	20%	10%	2,000 - 2,499	
7	15%	5%	1,500 - 1,999	
8	10%	5%	1,000 - 1,499	
9	5%	5%	500 - 999	
10	0%	0%	0 - 499	

Suncoast League Communities

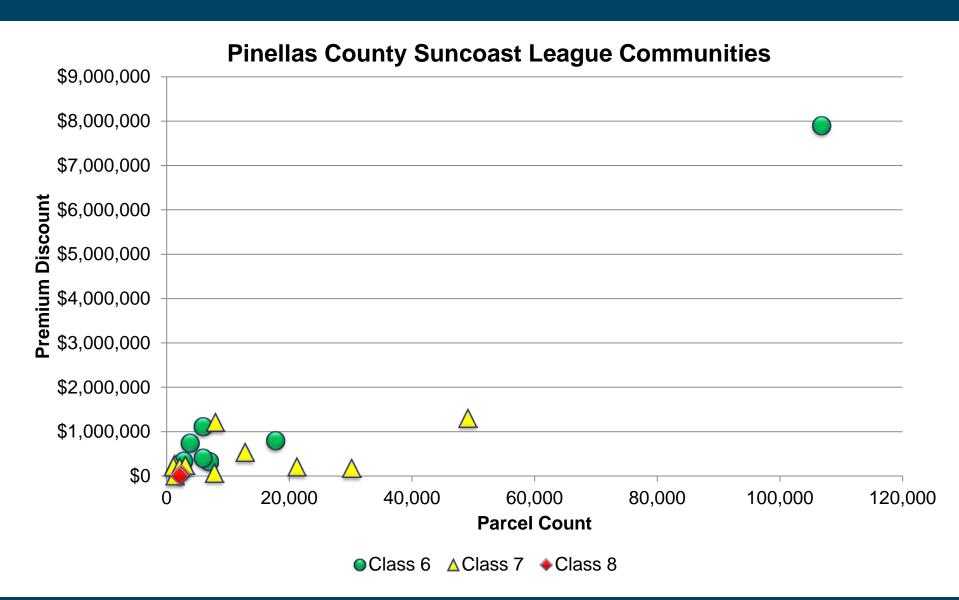


Community	Class	Discount
Dade City	10	\$0
Seminole	10	\$0
Belleair	8	\$48,000
Kenneth City	8	\$16,000
Belleair Beach	7	\$259,000
Belleair Bluffs	7	\$5,000
Clearwater	7	\$1,304,000
Indian Rocks Beach	7	\$436,000
Largo	7	\$175,000
Pinellas Park	7	\$208,000
Port Richey	7	\$158,000
Redington Beach	7	\$214,000
Redington Shores	7	\$197,000

Community	Class	Discount
Safety Harbor	7	\$65,000
South Pasadena	7	\$239,000
St. Pete Beach	7	\$1,211,000
Tarpon Springs	7	\$532,000
Dunedin	6	\$795,000
Gulfport	6	\$329,000
Indian Shores	6	\$333,000
Madeira Beach	6	\$739,000
Oldsmar	6	\$403,000
St. Petersburg	6	\$7,900,000
Tampa	6	\$4,774,000
Temple Terrace	6	\$18,000
Treasure Island	6	\$1,119,000

Premium Savings Variables...





"What-If"



Community:		State:	FLORIDA
County:	PINELLAS COUNTY V	CID:	

		Current CRS Class	= 7	[Pi	rintable Version
		TOTAL	SFHA *	X-STD/AR/A99	PRP **
	PIF		1,050	0	
	PREMIUM			\$0	\$
	AVERAGE PREMIUM			\$0	\$
CRS Class					
09	Per Policy			\$0	\$(
	Per Community			\$0	\$
08	Per Policy			\$0	\$
	Per Community		-	\$0	\$
07	Per Policy		لبننش	\$0	\$
	Per Community			\$0	\$(
06	Per Policy			\$0	\$
	Per Community	-	,,,,,,,,,,,,,,,,,,,,,,,,,,,,,,,,,,,,,,,	\$0	\$
05	Per Policy		-	\$0	\$
	Per Community	1000000		\$0	\$
04	Per Policy	-		\$0	\$
	Per Community		*******	\$0	\$
03	Per Policy			\$0	\$
	Per Community		-	\$0	\$
02	Per Policy	\$		\$0	\$
	Per Community			\$0	\$
01	Per Policy		****	\$0	\$
	Per Community		3000,1100	\$0	\$(

^{*} SHFA (Zones A, AE, A1-A30, V, V1-V30, AO, and AH): Discount varies depending on class.

^{**} SFHA (Zones A99, AR, AR/A, AR/AE, AR/A1-A30, AR/AH, and AR/AO): 10% discount for Classes 1-6; 5% discount for Classes 7-9.

^{***} Preferred Risk Policies are not eligible for CRS Premium Discounts.

CRS Activities



310 Elevation Certificates

320 Map Information Service

330 Outreach Projects

340 Hazard Disclosure

350 Flood Protection Information

360 Flood Protection Assistance

370 Flood Insurance Promotion

<u>600</u>

Warning & Response

610 Flood Warning & Response

620 Levees

630 Dams

<u>300</u>

Public Information Activities

CRS

410 Floodplain Mapping

420 Open Space Preservation

430 Higher Regulatory Standards

440 Flood Data Maintenance

450 Stormwater Management

<u>400</u>

Mapping & Regulations

<u>500</u>

Flood Damage Reduction Activities 510 Floodplain Management Planning

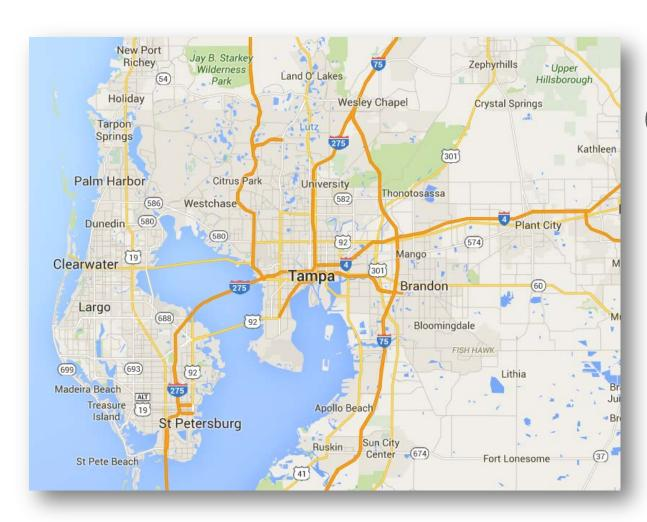
520 Acquisition & Relocation

530 Flood Protection

540 Drainage System Maintenance

Finding Credit...Pooling resources?





What's your County doing?

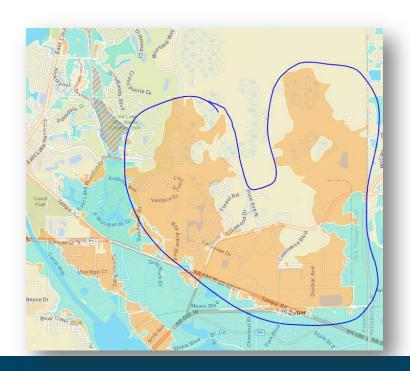
Finding Credit...Pooling resources?



Got Neighbors?

What do you have in common?

Shaded X Zones? 330, 370





Beaches? 420, 330/PPI

Take-Home Points





Questions?



